The NVivo Toolkit

How to apply NVivo in your PhD for research and publishing success.



Dr. Maureen O'Neill University of the Sunshine Coast moneill@usc.edu.au



© Maureen O'Neill, 2013

Table of contents

Table of contents	i
About the author	ii
Forewordi	ii
Acknowledgementsi	v
The Toolkit: Data analysis and the use of NVivo in your higher degree study	1
High performance school-aged athletes at Australian Schools: A study of conflicting demands	1
1.1 Using NVivo for data analysis	2
1.2 Building a picture in NVivo	3
1.2.1. Stage 1: Descriptive	4
1.2.1.1 NVivo sources	5
1.2.1.2 Attributes, values and classifications	9
1.2.2 Stage 2: Topic	2
1.2.2.1 Creating initial nodes13	3
1.2.3 Stage 3: Analytic	ô
1.2.3.1 Merging nodes into hierarchies10	6
1.2.3.2 Sets	7
1.2.3.3 Models and relationships19	9
1.2.3.4 Using Queries	1
1.2.3.5 Running queries	3
1.2.3.6 Matrix coding queries 2	5
1.2.3.7 Cross case queries analysis 2 ⁻	7
1.2.4 Stage 4: Conclusions	D
1.2.4.1 Verification	D
1.2.4.2 Developing theories	D
1.3 Summary	1
Glossary:	2
References 44	4
Appendices	5
Appendix A: Athlete friendly school4	5

About the author

Dr Maureen O'Neill is a research assistant and NVivo consultant at the University of the Sunshine Coast, Australia.

She received her BSc. Honours from the University of New South Wales and continued on to complete her Graduate Diploma of Education with the same university.

She commenced teaching in secondary schools in New South Wales and then moved to Queensland, where she then continued her educational studies, adding on primary and tertiary degrees in teaching.

After her eighteen-year career as a primary and secondary teacher and tutor, she decided to launch into university teaching in the areas of Education, Business, Tertiary Pathways and Indigenous One-on-One Assistance Programs. She enjoyed the Sunshine Coast lifestyle and found it wonderful to raise her six children in its unique environment.

As a teacher and mum, she then decided to take her concerns about school-age athletes to an experienced educationalist, Dr Bill Allen, and an expert in the field of coaching science, Angela Calder. This launched her into a PhD specialising in both educational studies and sport sciences at the University of the Sunshine Coast. Comments made concerning her awarded PhD dissertation included:

- "...unique and worthwhile area of study for a doctoral dissertation"
- "...lead to opportunities to share this work with a range of audiences"

"...gave voice to a community that to date has not been the subject of research activity"

She has co-authored a number of journal articles, conference presentations and posters, appearing at national and international conferences focusing on health promotion education and sport sciences.

In addition to her research work, she has presented and designed online learning materials for NVivo, in collaboration with QSR international and the University of the Sunshine Coast.

She appeared at a world conference on Sport Sciences in Malaysia and will present at a world conference on health promotion in Thailand as a way to disseminate a number of her significant findings from her thesis which gave voice to school-age athletes - their needs and problems in balancing their dual endeavours in life.

Maureen currently resides on the Sunshine Coast with her two youngest children who are still at school. She can be contacted at <u>moneill@usc.edu.au</u> and you can tour her research portfolio by visiting the <u>USC Research Bank</u>.

Foreword

In April 2013, I gained my PhD from the University of the Sunshine Coast, Australia. My thesis investigated what the needs and problems of high performance school-age athletes are in balancing their dual endeavours of sport and education.

During my studies, I found that NVivo contained multiple tools to assist with creating a significant and original contribution to knowledge.

While completing my PhD, I developed a four stage process for using NVivo that guides the researcher from lower themes



Maureen O'Neill accepting her PhD from Vice-Chancellor and President of The University of the Sunshine Coast, Professor Greg Hill

of descriptive analysis, to higher order levels to commence drawing objective conclusions. I found that NVivo helped me to identify key issues of research questions and assisted in achieving answers. I wrote this guide because I believe it will enable others to explore the numerous opportunities NVivo provides.

I found NVivo to be full of helpful and useful devices to assist the researcher's performance and to complete designated tasks. NVivo allows the researcher to move thesis data analysis and literature review from lower order themes that involve descriptive and topic issues, to higher order aspects of themes concerned with analysis and drawing conclusions.

It is my hope that, after reading The NVivo Toolkit, you'll gain understanding of how NVivo can enhance your research and eventually your publishing opportunities; and that this handbook will assist and guide you in completing the qualitative data analysis of your research (as seen in a recent published article by O'Neill, Calder & Allen, 2013 in the Elsevier online journal *Performance Enhancement & Health*).

Lastly, here are my personal 'lifesaving tips' for you, when using NVivo in your PhD journey:

- There is no right answer
- There is no right code
- Ask yourself constantly "Is this a sort of"? in category /sub category
- Merge nodes to extrapolate higher order themes
- Grammatical punctuation such as : ? / \ cannot be used in the wording of nodes or attributes, so keep this in mind when designing your nodes and data sets.

With best wishes,

Monspiel

Maureen O'Neill

"I took a leap of faith that resulted in a remarkable journey."

Maureen O'Neill

Acknowledgements

I would like to acknowledge the dedicated and professional work Zoe Gaylard from QSR International has contributed to the production of this manual. Her encouragement and creativity in the production was very much appreciated. I would also like to thank my dear friend Bev who kindly assisted in the editing of this Toolkit.

The Toolkit: Data analysis and the use of NVivo in your higher degree study

Successful research using qualitative data relies on the rigour and thoroughness of the data analysis methods; and, consequently, this manual focuses on how qualitative data can be rigorously analysed. Key to the qualitative analysis process is diminishing any doubt surrounding the reliability and validity of qualitatively produced findings, and formulating a serious method of data analysis (Miles & Huberman, 1994).

This Toolkit describes in detail how the data analysis of a higher degree study was conducted, using NVivo qualitative data analysis software. By applying the detailed guidelines set out in the Toolkit to your own research, you will be able to clearly demonstrate rigour in your data analysis to a level required in a higher degree study.

Four stages of analysis

Throughout the Toolkit, four stages of analysis are referred to as outlined below:

- 1. Descriptive: Entering data sources in to NVivo
- 2. Topic: Organising and coding your data
- 3. Analytic: Analysing and querying your data
- 4. Conclusion: Drawing answers from your data

Support material

Findings, data and screenshots from the author's study "*High performance school-aged athletes at Australian Schools: A study of conflicting demands*" (O'Neill 2013) are referred to and used for demonstrative purposes throughout the Toolkit.

Additionally, screenshots of NVivo are used throughout the manual to assist the reader's understanding.

High performance school-aged athletes at Australian Schools: A study of conflicting demands

Maureen completed her PhD "*High performance school-aged athletes at Australian Schools: A study of conflicting demands*" over three years at the University of the Sunshine Coast.

O'Neill's (2013) study examined:

- 39 in-depth interview transcripts
- 2,000 journal articles and books
- 1,500 newspaper articles
- 200 YouTube videos
- 200 photos
- 100 pages of field notes
- 45 hours of taped interviews
- 10 hours of videos of high performance athletes
- 10 autobiographical books that contained 200 pages about former high performance school-age athletes

All 39 interviews were conducted in Queensland and New South Wales in Australia at unique locations such as beaches, sporting grounds, airports and highway rest stops, with 19 current and former school aged athletes, 10 teachers and 9 parents.

Throughout Australia, the interviewees came from 30 specialist sport schools, 120 government schools, 100 non-government schools, 50 specialist and specific pathway schools, 100 in-school excellence programs and a few home-schooled athletes. Also, 100 examples of overseas school examples were outlined.

Data was stored and analysed in NVivo 9; however, after NVivo 10 was released the project file was moved to the newer software. NVivo 10 offered increased storage and also the ability to easily and directly import online newspaper articles into the project using the NCapture tool.

Each of the 39 interviews from the O'Neill (2013) PhD study were recorded using a Livescribe pen, transcribed and then imported into NVivo as both audio and word files. Endnote literature review themes, Livescribe audio transcripts and written notes from the attached notebook, field notes, YouTube clips and photos were all easily imported into the NVivo project. Throughout the study, data was exported from NVivo to Excel to produce figures and tables.

1.1 Using NVivo for data analysis

Why use NVivo?

There are a range of benefits offered to the researcher from Computer Assisted Qualitative Data Analysis Software (CAQDAS) such as NVivo. Various benefits have been outlined below.

Create an auditable footprint

Sinkovics & Alfoldi (2012, p.5) say that CAQDAS such as NVivo create an "auditable 'footprint' of the progressive dialogue between the researcher and their data". NVivo was used to enhance the transparency of the research process in conducting and interpreting the qualitative data in the O'Neill study.

Be more explicit and reflective

Bryman and Burgess (1994) and Veal (2005) suggest that CAQDAS compels researchers to be more explicit and reflective about the process of the analysis in this study.

Increase transparency

Coffey, Holbrook and Atkinson (1994) argue that the style covered in the use of data analysis through NVivo results in the "emergence of a new orthodoxy" (p. 4). Moreover, as suggested by Bryman (2008), such conventions in higher degree studies that "presume and are predicted on such certain style of coding and retrieving text owe a great deal to grounded theory" (p. 567).

New opportunities for data analysis

Using NVivo, new opportunities are offered in the process of analysing data, which are helpful in the development of explanations (Mangabeira, 1995). The researcher can use any

of the tools in NVivo to tease out themes from the data. It also allows the researcher to be aware that constant reflection on the participants' transcripts, to re-examine and confirm certain aspects, is essential.

1.2 Building a picture in NVivo

A higher degree study can be built and conceptualised in four stages. By using NVivo, it is possible to constantly interrogate the data, moving from lower order to higher order themes.

How a project can develop with NVivo is outlined in four stages in Table 1.1. This follows the pattern suggested by Edhlund (2011).

Table 1.1

Stages and processes of the project used in NVivo for this study

Analysis stages using NVivo	Processes involved in each stage
1: Descriptive	Project details and research design
	Inputting sources
	Assigning attributes
	Creating values
	Creating classifications
2: Topic	Finding the obvious topics
	Creating initial nodes
3: Analytic	Merging nodes into hierarchies
	Sets
	Models and relationships
	Using Queries
	Running Queries
	Matrix coding queries
	Cross case queries analysis
4: Conclusions	Verification
	Developing theories

Adapted from Edhlund (2011), NVivo essentials p.13.

Each stage contains important processes that need to be completed before entering the next stage. A similar progressive focusing model of the qualitative research process was designed by Sinkovics and Alfoldi (2012). The six steps Sinkovics and Alfoldi developed were as follows:

- 1. Choosing a topic, literature review, development of theoretical/conceptual foundations and research questions
- 2. Research design
- 3. Sample, context and negotiating access
- 4. Data collection and preparation
- 5. Data analysis and constant comparison with theory
- 6. Discussion and final write-up (Sinkovics and Alfoldi, 2012, p.21).

After reviewing the design of Sinkovics and Alfoldi model, attending workshops, participating in <u>QSR eSeminars</u> and having colleagues and higher degree research students enquire about the use of this software in their studies, O'Neill (2013) designed her own stages and processes, as seen in Table 1.1. Using the data from O'Neill's PhD study, the following sections of this manual deconstruct each of the processes in the four stages in Table 1.1. Each stage will be addressed separately.

1.2.1. Stage 1: Descriptive

Stage 1 of a study involves entering the project details and data into NVivo. Examples include:

- Interview schedules and recordings
- Participant demographics
- Journal articles (in PDF format)
- Websites
- Ethics approval
- Field notes

The author entered all of these descriptive details of the research project into NVivo **sources**, which contained the sub-sections of **internals**, **memos** and **externals** (Bryman, 2008).

1.2.1.1 NVivo sources

	3 🗄 🗾 🔊 -	.			Cale of the	school-age athletes.nvp - NVivo	and the second s
	File Home	Create	External Data	Analyze Query	Explore Layout V	/iew	
	Go Refresh		erties	Paste			ngs Select
	• Workspace	Ite	-	✓ Ø Merge ✓ Clipboard	B I U A · M /	Image: Styles Image: Styles	→ G Re
/	Sources		Look for:		✓ Search In ✓ Inter	nals Find Now Cl	ear Advanced Fin
			Internals				
	🗄 🧊 Memos		🔨 Name	V 🔊 Node	s References	Created On	Created By
	🛜 Framework M	Natrices	Di Zac	0	0	13/08/2011 9:05 PM	М
			🕥 Will	0	0	21/09/2011 11:13 AM	М
			D Tom	0	0	21/09/2011 11:09 AM	М
			📔 Tiana	0	0	8/09/2011 8:51 PM	М
			📔 Tia	0	0	8/09/2011 8:55 PM	М
			D Teilia	0	0	18/09/2011 5:45 PM	M
			D Ted	0	0	11/01/2012 11:54 PM	M
			2ac x	Sufer 17 yrs		M	
	Sources			Home schooled/governr school for yrs 11			
	Nodes			12Individual spo			
	Classification	15		regional			
	Collections		circuit as the	e older guys. he ma	kes th point that he struggle	surfer performing on the same ed conveting from home school t	
	Queries		the entering	mtn creek but due	to the large size of the year	he was able to mould into the ye	ar

As illustrated in the graphic above, the **sources** section of NVivo consists of **internals**, **externals** and **memos**.

Internals

Internals are primary research materials that you import or create in NVivo - including any combination of documents, PDFs, audio, video, pictures or data sets.

So	ources	Look for:	•	Search In 🔹 In	ternals Find Now	Clear
7	Internals Audio of radio interview	Internals				
/	Coding	🔨 Name	V 🔊 Nodes	References	Created On	
	conceptual models and	🍯 Zac	0	0	13/08/2011 9:05 PM	
	📁 dissemination of finding	🕥 Will	0	0	21/09/2011 11:13 AM	
	📁 Endnote	🕥 Tom	0	0	21/09/2011 11:09 AM	
	📁 Ethics	뛜 Tiana	0	0	8/09/2011 8:51 PM	
N	问 Journal articles pdfs	🎦 Tia	0	0	8/09/2011 8:55 PM	
	📁 Literature review pdf	🕥 Teilia	0	0	18/09/2011 5:45 PM	
	📁 Livescribe audio and yo	🛐 Ted	0	0	11/01/2012 11:54 PM	
,	PDF newsarticles from	т	0	0	7/10/2011 2.10 DM	

In the example study, **internals** included literature from Endnote, details of each of the 39 participant interviews and any additional information, audio visuals, researcher's ABC radio interview concerning this study and images relevant to this project.

Selections of the images stored in O'Neill's project are displayed below.







Figure 1.1 illustrates samples of the internals entered for this project.

0 0 0 0	0 0 0	3/03/2013 7:29 PM 16/12/2012 7:49 PM 3/03/2013 7:36 PM
0	0	
	-	3/03/2013 7:36 PM
0	0	
	0	5/12/2011 3:53 PM
0	0	4/12/2011 5:36 PM
0	0	16/12/2012 7:49 PM
0	0	3/03/2013 7:29 PM
0	0	16/12/2012 7:49 PM
0	0	3/03/2013 7:29 PM
0	0	16/12/2012 7:49 PM
0	0	3/03/2013 7:36 PM
0	0	16/12/2012 7:53 PM
0	0	3/03/2013 7:36 PM
0	0	15/11/2011 8:27 AM
0	0	3/03/2013 7:38 PM
0	0	15/11/2011 8:17 AM
0	0	3/03/2013 7:36 PM
	0 0 0 0 0 0 0 0 0 0 0 0 0	0 0 0 0 0 0 0 0 0 0 0 0 0 0 0 0 0 0 0 0 0 0 0 0 0 0 0 0 0 0

Inf	ternals								
*	Name $ abla$	8	Nodes	References	Created On	Created By	Modified On	Modified By	
	Zac		0	0	13/08/2011 9:05 PM	М	3/03/2013 6:52 PM	M	
1	Will		0	0	21/09/2011 11:13 AM	М	3/03/2013 6:52 PM	М	
D	Tom		0	0	21/09/2011 11:09 AM	М	3/03/2013 6:52 PM	M	۲
D	Tiana		0	0	8/09/2011 8:51 PM	М	3/03/2013 6:52 PM	M	
D	Tia		0	0	8/09/2011 8:55 PM	М	3/03/2013 6:52 PM	M	
D	Teilia		0	0	18/09/2011 5:45 PM	М	3/03/2013 6:50 PM	M	
D	Ted		0	0	11/01/2012 11:54 PM	М	3/03/2013 6:41 PM	M	
1	Tammy		0	0	7/10/2011 3:16 PM	М	3/03/2013 6:50 PM	M	
۵	Sun		0	0	29/09/2011 7:35 PM	М	3/03/2013 6:52 PM	M	
D	Sue		0	0	28/08/2011 9:07 AM	М	3/03/2013 6:50 PM	M	
D	Shelly		0	0	26/08/2011 9:49 AM	М	3/03/2013 6:51 PM	M	
D	Phil		0	0	29/09/2011 7:38 PM	М	3/03/2013 6:51 PM	M	
D	Pete		0	0	7/10/2011 2:29 PM	М	3/03/2013 6:52 PM	M	
ñ	Noel		0	0	13/01/2012 11:24 PM	М	3/03/2013 6:52 PM	Μ	
ñ	Ned		0	0	11/11/2011 3:25 PM	М	3/03/2013 6:52 PM	Μ	
Ď	Mike		0	0	13/08/2011 11:21 AM	М	3/03/2013 6:52 PM	Μ	
ñ	Melinda		0	0	14/09/2011 9:40 PM	М	3/03/2013 6:52 PM	М	
2	14		0	0			2/02/2012 C 52 DM		

Figure 1.1 Samples of Internals from this project.

The icons on the left of each internal highlight the file format, for example PDF. Additionally, the author used colour codes to mark categories of information. In this study, the attributes corresponding to the characteristics or properties were:

- Green: athlete
- Red: parent
- Pink: teacher
- Orange: athlete sub category
- Blue: EndNote literature

The reasons behind this colour coding categorisation will be further detailed in, 1.2.3.7 Cross case queries analysis.

Livescribe with NVivo

As a <u>Livescribe</u> pen was used to record all 39 interviews in the high performance school-age athlete study, it was possible to download and then import the audio of the interviews, along with notes as **internals**, as displayed below.

Livescribe audio and wo	ord docs			
🔨 Name	🛡 🔊 Nodes	References	Created On	Created By
1-Subject A4 Notebook 1	0	0	30/09/2011 9:05 PM	М
1-Subject A4 Notebook 1 x				
	in the		· · · ·	
	mitan	Ame n	anagement	
	palance	/	ů	
	family s	theau		
	America Sacrafici, regional time (entain su entu esse	-14	anagement	
	Sacrafil	19		
	regional	0		
LFP24081	fine			
	Centrain SU	bieds		
	Centrain SU only esse	intral ou	bried	

The advantage of teaming Livescribe with NVivo is that audio could be easily played back at the speed you can transcribe. Additionally, any bookmarks that were made on the tape during the recording of the interviews allowed direct access in NVivo to these initial thoughts.

Memos

Within NVivo, **memos** are a type of document that enable you to record the ideas, insights, interpretations or growing understanding of the material in your project. They provide a way to keep your analysis separate from (but linked to) the material you are analysing. **Memos** can evolve into an important part of the 'writing up' stage of your project - for example, they might lead into the chapters of a book or the outline of a presentation.

Memos enabled the author to easily make and keep relevant footnotes and **annotations** about the 39 interview transcripts that were imported and stored in NVivo.

A sample of a **memo** from this project is shown in Figure 1.2.

Sources	Look for:		-	Search In	- Memos	3	Find Now	Clea
	Memos							
🗆 🥭 Memos	🔨 Name	4 🕹 🛛	Nodes	Refere	ences	Created Or	n	
Particpant group interview	Annette		0	0		25/09/2011	1 7:12 PM	
🛜 Framework Matrices	🤰 Belinda		0	0		14/09/2011	1 10:08 PM	
	🤰 Bella		0	0		30/01/2012	2 1:55 PM	
	🥘 Bob		0	0		17/08/2011	1 2:55 PM	
	2 Cameron		0	0		25/09/2011	1 7:55 PM	
	2 Candy		0	0		8/09/2011	9:34 PM	
	2 Cate		0	0		28/08/2011	1 9:51 AM	
	🥘 Celiia		0	0		13/08/2011	1 10:34 PM	
			^	^		001110011	0.04.04	
۰ الله الله الم	Annette Background: Annette	has ma	ade an opti	on to comp	lete the OP o	ver VPR and	distance edn ei	th 5
Sources	subjects to combine b subjects that are highl	oth sp	ort and edu	ication. she	e has chosen t	o complete	the first lot of h	er
O Nodes	complete two as ditan	ce edu	ucation tha					
Classifications	attend the school in the She mentioned in the							
Collections	problem				need			
Collections	emtionla support is no			ter the	support of pa	rents is imp	perative	
	school or the high per							
Macines .	sacrafices especially i	n the f	orm of a so	ocial life	flexibility of s			
🔋 Reports					individually b	ased plan fo	orathletes	

Figure 1.2 Sample of **memos** from this project.

Memos store ideas and reflections related to individual interviews. Links to materials that might be important to the project were created between objects in the **internals** and **memos**; and which can then be linked to **externals** that contained all the interview transcripts (Figure 1.3).

Memos				
🔨 Name	🗠 🔊 Nodes	References	Created On	
Destiny	0	0	26/11/2011 3:34 PM	
Donna	0	0	13/08/2011 10:53 PM	
3 Glen		0	10/09/2011 9:41 PM	
Jenny	0	0	14/09/2011 10:26 PM	
🧕 Jo	8 0	0	13/08/2011 10:40 AM	
Jodie	9	0	7/10/2011 3:10 PM	
Kerry	0	0	8/09/2011 9:19 PM	
8 Kylie	0	0	13/08/2011 8:53 PM	

Figure 1.3 Links between participants in **memos**.

Icons on the right of each **memo** indicate whether there are links between interviews or just a note to self by the researcher. For example, as seen in Figure 1.3, 'Jo' has the link icon beside her name. This indicates a link exists with another participant in the project through a common thread which, in this case, was with the sport of gymnastics.

Author's note: As seen in Figure 1.2, spell check was not available in NVivo 9. Once the project was in NVivo 10, spell check was used to correct spelling errors in this section such as 'eith, dtiance, asstinace, emtionla, perfromnace, sacrafices'. Spell check can also be used

in the description of the nodes as seen in spelling error of 'assignemtn' in the image in section 1.2.2.1 . This useful function helps the researcher to quickly tidy the presentation.

Externals

Externals are proxies that represent research materials that you cannot import in to NVivo, such as books or manuscripts. However, you can create an external source and summarize the content of the item.

In the high performance school-age project, **internals** and **externals** were coded by colours which represented similar groupings of participants or attributes, shown in Figure 1.4.

Externals							
Name Name	Nodes	References	Created On	Created By	Modified On	∇ Modified By	
💣 Annette	191	9359	9/11/2011 11:39 PM	M	3/03/2013 7:00 PM	M	
💣 Tom	81	671	30/09/2011 8:57 PM	М	26/09/2012 10:34 AM	М	
💣 Candy	104	633	9/11/2011 11:23 PM	M	26/09/2012 10:03 AM	М	
💣 Bella	6	6	1/03/2012 11:44 PM	M	26/09/2012 10:01 AM	М	
💣 Will	168	6721	9/11/2011 11:37 PM	M	26/09/2012 9:58 AM	М	-
💣 Jodie	180	8540	9/11/2011 11:46 PM	M	26/09/2012 9:57 AM	м	
💣 Lee	168	7737	30/09/2011 7:19 PM	M	26/09/2012 9:55 AM	м	
💣 Mark	69	304	9/11/2011 11:54 PM	M	26/09/2012 9:30 AM	М	-
💣 Donna	133	3257	22/09/2011 10:36 PM	M	15/09/2012 4:04 PM	М	
🛷 Jo	126	1230	22/08/2011 8:52 PM	М	15/09/2012 4:03 PM	м	

Figure 1.4 Sample of **externals** from this study.

Referring to Figure 1.4, the sub-group of athletes was delineated by orange, which identified the data for female athletes. This was designed to permit a higher order theme to be discerned about female athletes. Additionally, it assisted with the delineation of the values of node attributes to be used in queries. This will be outlined in a later stage of this manual (1.2.4.1 Verification).

1.2.1.2 Attributes, values and classifications

In NVivo, **attributes**, as suggested by Edhlund (2011), correspond to "characteristics or properties of a source item or a node which has or will have an impact when analysing data" (p.123).

Each **attribute** has a set value, with the corresponding classification being the collective name given to the **node** or **source**. For example, in the high performance school-age athlete project, the **attributes** correspond to the characteristics or properties of the athletes, parents and teachers, as seen in Figure 1.5.

*	Name	
	school status	
-	Age	
	age groups	
-	participants	
	gender	
	SportType	
	Schooling model	
	option	
-	assessment type	

Figure 1.5 Attributes used in this project.

Each attribute, as listed previously, had a value attached. Examples are as follows:

Attribute	Values
Gender	Not applicable, unassigned, male, female
School type	government, non-government, specialist, specific pathway, in- school scholarship, excellence, home schooled
Age groups	15 years, 16-17years, 18+ years
Participants	athletes, parents, teachers
School status	at school, left school
Schooling model	government, non-government, in-school scholarship, in-school excellence, specific pathway, specialist sport high, home schooled

These values were selected to run queries, and these will be outlined in, 1.2.3.5 Running queries.

Specific set values were assigned to the characteristics of the participants and the classification was the name given to such values.

	A:Age 🏹	B∶age groups ⊽	C:assessme ▼	D:gender 🖓	E:option ▼	F : participants V	G : school stat マ	H: Schooling ▼	I: SportType 7
Meg	15 years old	15 to18 years	formative	female	2 years full load	athletes	at school	in-school scholars	Individual
Noel	18+ years old	18 + years old	summative	male	Unassigned	school officials	Unassigned	specialist sport	Unassigned
Annette	16 years old	15 to 18 years	formative	female	VPR over 3 years	athletes	at school	government	Individual
Belinda	17 years old	15 to18 years	formative	female	2 years full load	athletes	at school	specific pathway	Individual
Bob	18+ years old	18 + years old	summative	male	2 years full load	athletes	left school	government	Team
Cameron	18+ years old	18 + years old	summative	male	2 years full load	athletes	left school	government	Individual
Candy	18+ years old	18 + years old	formative	female	Unassigned	school officials	Unassigned	government	Unassigned
Cate	18+ years old	18 + years old	formative	female	Unassigned	parents	Unassigned	in-school scholars	Unassigned
Celia	15 years old	15 to 18 years	formative	female	2 years full load	athletes	at school	non-government	Individual
Destiny	17 years old	15 to18 years	formative	female	2 years full load	athletes	at school	non-government	Individual
Donna	18+ years old	18 + years old	formative	female	Unassigned	parents	Unassigned	non-government	Unassigned
Glen	18+ years old	18 + years old	formative	male	Unassigned	school officials	Unassigned	in-school scholars	Unassigned
Jenny	18+ years old	18 + years old	formative	female	Unassigned	parents	Unassigned	government	Unassigned
Jo	18+ years old	18 + years old	formative	female	Unassigned	parents	Unassigned	government	Unassigned

For example, athletes were grouped by school status which was made up of 'at school' or 'left school'. Overall, a **case classification** sheet for the 39 participants in this study was generated by designing a demographics table outside, and then importing it into the **node classifications**, as seen in the sample of the ten adult athletes, outlined in Table 1.2.

Table 1.2

Sample	(18∓ athletes)) demographics	created in Excel.
Sample	(10 + a m e e s)	i ueniographics	

School model and State	Sport Individual(I)/ Team(T)	Age	Pseudo	Competition status	Gender
Non-government	1	18	Tiana	International	F
In-school scholarship				AIS	
Qld					
Government	Т	18+	Sue	NTID	F
VPR				National	
In school excellence					
Qld					
Government	1	18+	Kylie	International	F
Qld					
Government	т	18+	Bob	International	М
Qld, NZ & USA					
Non-government	1	19	Teila	Age range	F
Catholic				National	
NSW					
Non-government	1	18+	Lee	International	F
Catholic					
NSW					
Government	Т	18+	Will	International	М
NSW					
Government	1	18+	Cameron	International	М
SA				AIS	
Government	1	18+	Sun	International	F
Qld					
Government Old	т	18+	Pete	Age group	M
Scholarship				Age group	
	State Non-government In-school scholarship Qld Government VPR In school excellence Qld Government Qld Government Qld Government Qld Government Qld, NZ & USA Non-government Catholic NSW Non-government Catholic NSW Government SA Government SA Government Qld	State Individual(I)/ Team(T) Non-government I In-school scholarship J Qld T Qld T VPR I In school excellence J Qld J Government I Qld J Government I Qld J Qld, NZ & USA J Non-government I Catholic J NSW J Government I NSW J Government I SA J Government I SA J Qld J Government I Qld	State Individual(I)/ Team(T) Individual(I)/ Team(T) Non-government I 18 In-school scholarship I 18 Qld I I Government T 18+ VPR I 18+ In school excellence I 18+ Qld I 19 Government I 19 Catholic I 18+ NSW I 18+ Government I 18+ NSW I 18+ Qld I 18+ Qld I 18+ SA I 18+ Qld I 18+	StateIndividual(I)/ Team(T)Image: StateNon-governmentI18TianaIn-school scholarshipImage: StateImage: StateImage: StateQldT18+SueGovernmentT18+SueVPRImage: StateImage: StateImage: StateIn school excellenceImage: StateImage: StateImage: StateQldImage: StateImage: StateImage: StateGovernmentI18+KylieQld, NZ & USAImage: StateImage: StateNon-governmentI19TeilaCatholicImage: StateImage: StateImage: StateNSWImage: StateImage: StateImage: StateGovernmentI18+LeeCatholicImage: StateImage: StateNSWImage: StateImage: StateImage: StateGovernmentI18+WillNSWImage: StateImage: StateGovernmentI18+SunSAImage: StateImage: StateGovernmentImage: StateImage: State <tr< td=""><td>State Individual(I)/ Team(T) Image: Constraint of the second scholarship Qld International In-school scholarship Qld I 18 Tiana International Government T 18+ Sue NTID VPR T 18+ Sue NTID In school excellence In school excellence National National Qld I 18+ Kylie International Qld I 18+ Age range National Qld, NZ & USA I 19 Teila Age range Non-government I 18+ Lee International NSW I 18+ Lee International Sovernment I 18+ Mill International NSW I 18+ Cameron International Sovernment I 18+ Sun Als Government I 18+ Sun Als Government I 18+ Sun Als</br></td></tr<>	State Individual(I)/ Team(T) Image: Constraint of the second scholarship Qld International In-school scholarship

Assigning specific demographics in the manner outlined in Table 1.2 allowed attributes and values to be assigned and imported into the project for each of the 39 participants. A sample then generated in the NVivo project is presented in as Table 1.3.

Table 1.3

Case	Age	Schooling model	Sport Type	age grou ps	assessm ent type	gende r	option	participa nts	school status
Nodes\\peop le\\Annette	16 years old	government	Individual	15 to18 years	formative	female	VPR over 3 years	athletes	at school
Nodes\\peop le\\Belinda	17 years old	specific pathway	Individual	15 to18 years	formative	female	2 years full load	athletes	at school
Nodes\\peop le\\Bob	18+ years old	government	Team	18 + years old	summati ve	male	2 years full load	athletes	left school
Nodes\\peop le\\Bella	18+ years old	government	Unassign ed	18+ years old	Unassign ed	female	Unassign ed	teacher	Unassig ned
Nodes\\peop le\\Cameron	18+ years old	government	Individual	18 + years old	summati ve	male	2 years full load	athletes	left school

Sample of **case classification sheet** from this project: Case attributes and values.

1.2.2 Stage 2: Topic

In stage 2, abstracting obvious topics from the transcripts commences. Coding in NVivo permitted the grouping of related concepts to be organised in containers called **nodes**. The process of coding is seen in the image below where the researcher simply '**right clicks to code**'.

people		_								
Name /	Description		Open Referenced S	ource				Created By		
	Description	-	Export Node	Ctrl+Shift+E			43	M		
Belinda			Print	Ctrl+P				M		
Bob			Copy	Ctrl+C				М		
Cameron		-	Paste As See Also L					М		
Candy								M		
Celia 🗙			Select <u>A</u> ll	Ctrl+A						
<externals\\celia> - § 1 reference coded [100.00%</externals\\celia>	Coveragel		Code Selection	•	1	Code S	elect	ion At Existing Nodes	Ctrl+F2	
	ooronagoj	5	Code In <u>V</u> ivo	Ctrl+F8		Code S	elect	ion At <u>N</u> ew Node	Ctrl+F3	
Reference 1 - 100.00% Coverage			Uncode Selection	•	靀	Code S	elect	ion At <u>C</u> urrent Nodes	Ctrl+F9	
Code: CSA110811			Spread Coding	+	-					_
			<u>L</u> inks	+						
Pseudonym: Celia			Coding Context	Þ						
		-	Node Propert <u>i</u> es	Ctrl+Shift+P						
Demographics: Celia is a 15 year old gymnast who	1 0		neveis, one							
attends a private school in QLD and is in Year 10. S	he is goingI to complete the C	OP.								
What are your experiences of being a high perf.	ormance athlete and heing	at s	chool?							
It's really hard sometimes to get my homework	done. When I come home a	at ni	ght at 7.30pm I							
get into a shower, then eat my dinner then it's about 8.15pm. I don't want to do homework										
then. It's hard to motivate to do my homework	then. It's hard to motivate to do my homework at 8.30pm at night and so I have to put in extra									
hours to do my homework, especially on the we	ekends. But the weekends	arev	when I really							

This process was facilitated by allocating **coding stripes** and highlighting certain phrases and sentences which denoted obvious topics that had originated from the formulation of **nodes**. This can be seen in the following image.

people								
Name /	Description	4	8	Created By				
Annette				М				
O Belinda				М				
Bob				M				
Candy				M				
OCelia 🗙		·				/		
You mentioned about a lot of high performance Oh yes, there is so many of us. Maybe one thing					signing Density			Assistance
decrease the amount of homework, as this may	benefit the athlete student. If you are going to)			Į.	School		
focus on sport like my high performance swimm	mer friend, to <mark>do the basics would be good</mark> .				/ 11	٩		
Just to get a good mark to get you into say our l	local university would be good. So then you					_		R
could focus on your sport and know you have the	he opportunity to get into a degree with your							
okay mark after Year 12. But for someone like	me. I <mark>won't be doing gym for too much long</mark> e	r					nee problem Individual	Dimension
because of my age in this sport. So I need to be	able to do a bit of everything so I can finish				=		idual need	nsion
school with a good mark to further my studies a	<mark>after school.</mark> I've done gym my whole life so l	I						
don't know what I will do without itso knowi	ng some options after I finish in 2 years time							
would be pretty worthwhile.					-	•		
In Nodes	▼ Code At				-			x

Coding stripes can be displayed on the right side of each transcript. They show the **node** to which the coded content is related.

1.2.2.1 Creating initial nodes

Nodes	
🔨 Name 🔨	Description
- O Assignments	assignemtn work that has to be completed
Last minute completion of assignments	completing assignments at the last minute
O Leniency of handing in assignments	submission dates for the assignments
Modified assignments	condensed or altered assignments so they can fit
Bella	school official
Home	home environment
O need	need associated with home dimension
problem	problem related to home dimension
🗐 🔘 Individual	applies to oneself

Authors note: To edit the spelling errors in the description of the nodes as shown by 'assignemtn' in image above, right click, open **node properties**, correct the spelling errors then click **apply** and **ok**.

Referring to Table 1.1 on page 3, each initial node was considered to be a topic, an idea, or

an abstraction that came from the study (Bryman, 2008). It was imperative at this stage for the researcher to link nodes to each of the 39 participants' characteristics and values.

This was enabled by inputting **node classifications**. In order for NVivo to associate data for each source so queries could be generated, a node classification sheet was created.

All participants' pseudonyms were imported and a source and reference to each was nominated. This meant that a **node classification** was attached to all participants, and thus linked all nodes to each participant's attribute and values (extract image of **nodes** on page 16). This is an imperative process as it permits queries to be generated; this will be detailed in a later section of this chapter.

Name	/ Sources	References	Created On	Created By	Modified On
Annette	1	1	16/12/2011 9:57 AM	M	3/03/2013 7:00 PM
Belinda	1	1	16/12/2011 9:57 AM	M	13/02/2012 2:23 PM
Bob	1	1	16/12/2011 9:57 AM	M	3/01/2012 9:28 PM
Cameron	1	1	16/12/2011 9:57 AM	M	3/01/2012 9:28 PM
Candy	1	1	16/12/2011 9:57 AM	M	11/02/2012 10:56 PM
Cate	1	1	16/12/2011 9:57 AM	М	11/02/2012 11:36 PM
Celia	1	1	16/12/2011 9:57 AM	M	25/02/2012 7:04 PM
Destiny	1	1	16/12/2011 9:57 AM	М	25/02/2012 4:51 PM
Donna	1	1	16/12/2011 9:57 AM	М	14/09/2012 2:36 PM
Glen	1	1	16/12/2011 9:57 AM	M	17/01/2012 12:29 PM
Jenny	1	1	16/12/2011 9:57 AM	М	14/01/2012 6:42 PM
Jo	1	1	16/12/2011 9:57 AM	M	11/02/2012 11:14 PM
Jodie	1	1	16/12/2011 9:57 AM	М	25/02/2012 8:31 PM

Figure 1.6 Sample of node classifications from this project

Moving from NVivo 9 to NVivo 10

The high performance school-age project was started in NVivo 9, but as the university upgraded to NVivo 10 the researcher moved the project to NVivo 10.

To move from NVivo 9 to NVivo 10, the researcher made a copy of the project file. This was done by selecting the file 'tab > manage' and then 'copy project'.

After ensuring the current version was saved to an external hard drive or USB device, the researcher opened NVivo 10 and simply chose the option 'open the project'. This prompted the researcher to browse to the project file and upload it. The project file will then convert to an NVivo 10 file.

At this point, the high performance school-age athletes study had 15 nodes including 'transition', 'time', 'support network', 'study habits', 'sibling rivalry', 'role models', 'recognition', 'life after sport', 'learning theories', 'issues', 'individual plans for athletes', 'homework', 'flexibility', 'dimensions' and 'assignments'.

The creation of concept maps for each of the groups including athletes, parents and teacher permitted issues to be easily discerned. Overall, such mapping made it easier for the researcher to initialise the beginning nodes. Excel concept maps were designed outside of the NVivo project for each group. Each of these was imported into the **internal** section of the project to provide easy cross-reference.

Chapter 5	common	issues		at school		left scho	ol		dispute	e issues b	etween at	school to	o left scho	ol	
support networks						culture em	bedded		empathy		3				
school	missed cla	ass time		teacher sp	ecialisation	none on one	tutoring		school e	nvironment	Who can	help me	?		
	Flexibility								school fa	acilities	Who can	help me	cope with	the double	e life
	technologi	cal aides													
	mentors														
	assistance	of teacher	s												
parent				reassuranc	e	role model	s								
						pressure to	achieve 'p	oushy'							
coach									coach su	upport					
emotional	emotional														
specialist	specialists	6													
											1				
ndividual features											What's h	appenin	g to me ?		
social	inequity	bullying		social med	ia	prejudices	preferentia	treatment			as I try to	cope w	ith the dou	ıble life	
	sacrifices	drugs and	alcohol	procrastina	tion	disruption	to family lif	e							
	social fit	life balance	e			adult squa	d members								
						high expec	tations								
mental	mindset	resilience		anxiety		focus									
	stress					motivation									
	passion														
physical	nutrition			fatigue and	recovery	injury preve	ention				2				
	tiredness					heavy train	ing sessio	ns			What I n	eed?			
	soreness					drop out					to help r	ne cope	with the do	ouble life	
personalised strate	egie <mark>time mana</mark>	gement		study habit	s	adaptabilit	/								
	scheduling	3				essential o	lasses								
	goal settin	g				assessme	ent								
	assignme	nts				life after sp	ort								
	homework					communic	ation								
						back up pl	ans								
in-scho	ol					self efficac	у								
out of s	chool														
equally	shared														
Three th															

Samples of the concept maps designed outside of NVivo are seen in Figure 1.7 below.

Chapter	6	common	ssues	Parent is	sues	Teacher i	ssues		conflict i	ssues						
support ne	twork									3 Who	can help me?	Chapter 7 commencement				
school				school env	ironment	school facili	ities	to help me cope with the double life	Flexibility	Who can	help me cope double life	of discussion (meaning)				
		learning diff	iculties	assistance	of teachers	fill in/time w	asters		teacher							
									specialist			flexibility /VPR etc.				
		empathy							school			missed class time				
		missed clas	ss time						policies			technological aides				
		mentors														
		spare lesso	ns													
		technologic	al aides													
		one on one	tutoring													
parent		pressure to	achieve 'pushy'	sibling riva	lry											
coach									coach							
emotional									emotional							
specialist						specialists										
specialist						specialists						procrastination				
individual f	eatures											me Bullying(Female only)				
social		inequity		fun		life balance				as I try to	o cope with	high expectations social f				
		prioritisation	1	bullying	S					the dou	ble life	drugs and alcohol sacrifice				
				disruption	to family life							adult squad members				
mental		mindset		stress		empathy						reassurance				
		motivation		passion								guilt				
		resilience										empathy				
physical		tiredness		travel		exhaustion						fatigue -physical and mental				
		nutrition		burn out												
				injury prev	ention											
personalis	ed strategi	es		assignmer	ts and homework	assessmen	t			2 What I	need?					
		assessable	sport subjects	organisatio	on	goals				to help r	ne cope with					
		time manag	ement							the dou	ble life	goal setting				
		J		transition												
		scheduling														
		communica	tion													
		assessment														
		essential c	asses													
	in-school															
	out of sch	ool														
	equally sh	ared														
	Three the															

Figure 1.7 Athletes, Parents and Teachers Excel concept maps.

The two concept maps displayed in Figure 1.7 provided a vehicle not only to move outside of the project and reflect on aspects that were developing, but also to **identify the emergence of higher order themes**. Such concept maps then allowed the researcher to easily discern the different issues that directly related to athletes, parents and teachers.

As indicated in Figure 1.7, the parents' and teachers' concept map commenced the extrapolation of concepts facilitating the triangulation of the data between the three groups of participants. Thus, the beginnings of the higher order themes commenced appearing outside of the project, which could not be adequately discerned whilst entrenched in the NVivo project.

1.2.3 Stage 3: Analytic

The analytic stage of this project involved the initial merging of **nodes** and the running of **queries**. Bryman (2008) suggests that this is the process of exploring more complex aspects of the nodes.

Nodes			
🔨 Name	Sources	References	Created On
Modified assignments	1	1	1/12/2011 9:06 AM
O Bella	0	0	25/03/2012 10:57 AM
Dimension	27	946	23/09/2011 9:44 AM
- O Home	31	171	23/09/2011 9:45 AM
O need	24	122	9/10/2011 9:05 PM
O problem	17	51	9/10/2011 9:05 PM
🖃 🔘 Individual	37	676	23/09/2011 9:45 AM
O need	36	382	9/10/2011 9:06 PM
oproblem	35	298	9/10/2011 9:05 PM
E School	37	647	23/09/2011 9:44 AM
Oneed	37	406	9/10/2011 9:07 PM
problem	35	257	9/10/2011 9:07 PM
- O Flexibility	29	101	10/10/2011 4:53 PM
Detions	24	88	10/10/2011 4:55 PM
Assessable sport subjects	5	9	3/12/2011 6:55 PM
Colleges for yr 11 and 12	1	2	6/12/2011 9:07 PM

1.2.3.1 Merging nodes into hierarchies

Stage three commenced with initial nodes being moved, merged and renamed into eight nodes of 'support network', 'individual athlete plans', 'issues', 'flexibility', 'time', 'recognition', 'life after sport' and 'transition', some of which are listed in the screen shot in Figure 1.8.

\bigcirc	Life after sport
0	Meg
0	Noel
0	procrastination
0	procrastination guilt
0	Recognition
0	Role models
0	Sibling rivarly
0	Study habits
0	Ted
0	Time

Figure 1.8 Formation of merged and renamed **nodes** in the study.

As shown in Figure 1.8, some participants (Meg, Noel and Ted) had to be added to the project at various times (based on their availability to complete an interview). As a result these transcripts were loaded as a node to allow their content to be incorporated into the data analysis.

Nodes were then renamed and merged into a hierarchical arrangement to allow greater analytical coding using queries (Edhlund, 2011).

For example, the support of 'school', 'parent', 'coach', and 'specialists', and the in-school support issue of 'flexibility' were merged into 'support network'. 'Individual athlete plans', 'time', 'recognition', 'life after sport' and 'transition' merged and were renamed 'personalised strategies'. Finally, issues which incorporated 'social', 'mental' and 'physical' aspects were renamed and merged into 'individual features'.

The final structure and scaffold of the hierarchical layout of all nodes were eventually generated and show the final nodal structure of this project, incorporating 15 nodal hierarchies as seen in Figure 1.9 (page 18).

1.2.3.2 Sets

To extrapolate higher order themes from the lower categories, it was necessary to create **sets**. Another feature adopted in the high performance school-age athletes project was the use of the colour coding as seen in Figure 1.9 (page 18). The yellow code showed merged lower nodes to create the higher order data sets. This **merging of the higher order nodes** streamlined the project into three main themes: 'impact of double life', 'what I need as I try to cope with my double life' and 'who can help me'.

The groupings of these **sets** were also included in the last column of the concept maps as seen in Figure 1.7 (page 15). This allowed issues to be discerned that directly related to the higher order node. The conceptualisation of the **sets** of higher order themes is available in NVivo **collections**. For example, a snapshot of the data sets created in the **collections** sections for this project is seen in Figure 1.10 (page 18).

Name	Sources		Created By	E
Impact of double life	37	382	м	
Social	35	266	м	
O Social media	5	7	M	
Social fit	8	21	M	
Sacrifices	7	11	M	
O Prioritisation	8	14	M	
O Pressure to be social	6	14	М	
O Predjudices	2	11	M	
No social life	7	11	M	
Mentors	5	10	M	
 Limit friends to training members 	8	13	M	
 Life balance 	20	37	M	
Guilt	6	10	M	
O Fun	8	17	М	
- O Finances	16	29	М	
 Orugs and alcohol 	7	12	M	
 O Disruption to family life 	5	10	M	
O Decisions	7	16	м	
Compromise	3	3	M	
O Bullying	4	19	М	
Adult squad members	2	2	M	
Physical	28	103	м	
Travel	5	10	м	
Tired and sore	6	10	M	
Struggle of the long training hours	В	10	M	
O Sleep	9	10	M	
O Rest	3	4	М	
- O Nutrition	10	18	M	
O Location	3	4	М	
 Injury prevention 	5	6	М	
Heavy training schedule	7	9	M	
Fatigue and recovery	6	7	М	
O Exhaustion	4	7	М	
O Drop out	3	6	М	
O Dedicated practice	3	4	М	
O Mental	31	138	м	
O Stress	13	21	M	
Routinisation	3	3	M	
Respect and honesty	7	9	M	
Resilience	7	8	M	
Relaxation	6	12	M	
O Positivism	2	2	M	
Passion	11	14	M	
Motivation	10	17	M	
Mindset	18	41	M	
Inspiration	1	2	M	
Focus	13	24	M	
Compartmentalisation	1	2	M	
Anxiety	2	4	M	

Figure 1.9 Structures of the nodal hierarchies in the project.

Three themes	
🔨 Name	In Folder
🕞 Impact of double life	Nodes
🕞 What I need as I try to cope with my double life	Nodes
🕞 Who can help me	Nodes

Figure 1.10 Sets of data in the collections section of the project.

Author's note: All spelling of node names can be corrected by double right clicking on the **node**. For example, in Figure 1.9 'predjucies' after double right clicking on it was changed to prejudices.

1.2.3.3 Models and relationships

The entire data sets including text, summary and references can be exported to an external file outside of your project or used to create a **model** in NVivo. This provides a visual that clearly delineates all coded references and/or sources as seen in Figure 1.11.

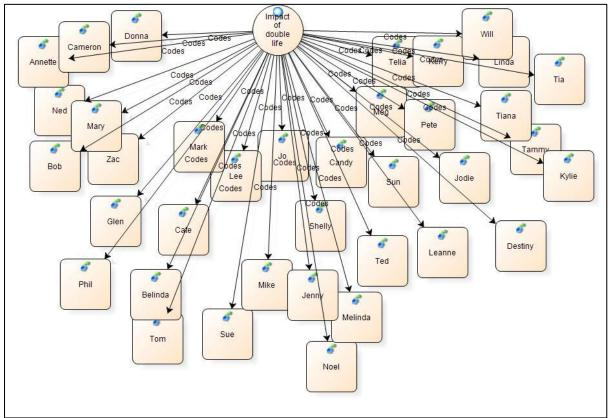


Figure 1.11 Model of the impact of double life (set) by sources and coded references.

Referring to the model in Figure 1.11, to aid analysis, it is possible to show the relationships in each **set** of data visually. For example, to explore the codes for 'resentment' from the above model it was possible to just click on 'Donna' and the visual (Figure 1.12) appeared.

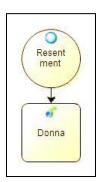
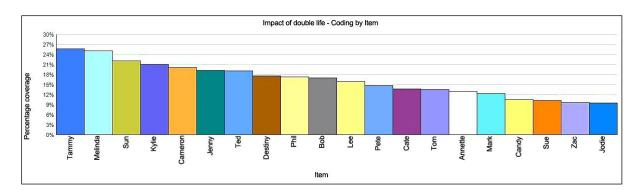


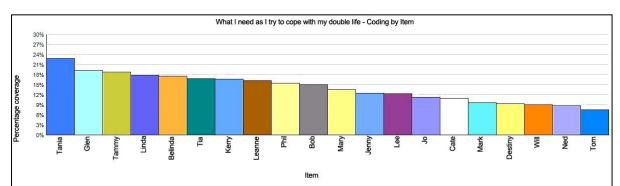
Figure 1.12 Visualisation of the **node** resentment.

This process allowed the researcher the scope to define concepts and relationships directly from each participant's visualisation in each of the three higher order themes.

Additionally, the same three themes were continued from data analysis of the athletes' perspectives to the significant adults' perspectives (the parents and teachers). These

outputs clearly indicated that the merged higher order nodes of 'impact of double life', 'what I need as I try to cope with my double life' and 'who can help me' had percentage data from all three groups. This reaffirmed that the themes identified by the athletes' data could be carried through to the parents' and teachers' data analysis as seen in Figure 1.13.





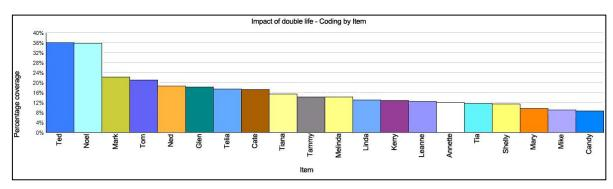


Figure 1.13 Visualisation of the percentage data of participants in each of the three main themes.

The visuals of the main three themes (Figure 1.13) confirmed that all three groups of participants had percentage data in the form of coded responses in each theme. In this situation, 20 participants across the three groups of athletes, parents and teachers made coded references to each of these three themes. By clicking on each column, the participant's response, including the frequency, appeared. This prompted the researcher to access the audio transcripts imported from Livescribe to discern and more clearly interpret the meaning of each participant's statements, with reference to each of the themes.

1.2.3.4 Using Queries


9 8 19 10	sch	ool-age athletes.nvp - NVivo	after the		0	*
File Home Create	External Data Analyze Query Explore Layout View					\$
 Vavigation View Find Quick Coding View 	Close All Close View • Stripes •	ghlight Relationships Node Matrix	Framework Matrix Classification ~ Report ~	Previous Next Color Scheme -		
Workspace	Window List View Coding		l View	Reference Visualization		_
	Look for: • Search In • Queries	Find Now Clear Advanced Find				
Results	Queries					
- nesuls	Name	/ Created On	Created By	Modified On	Modified By	
	💋 Age group plus all nodes	16/12/2011 10:10 AM	М	9/01/2012 8:57 PM	М	
	💋 Age plus all nodes	16/12/2011 10:06 AM	M	16/12/2011 10:09 AM	M	
	Assessment type of significant others	3/01/2012 1:48 PM	м	31/01/2012 10:52 PM	М	
	Athlete physical issues	6/01/2012 10:05 AM	м	15/04/2012 10:06 PM	М	
	Athlete schooling models	3/01/2012 1:14 PM	м	6/04/2012 8:18 PM	М	
	Common ahtlete issues of support networks	2/02/2012 1:20 PM	M	28/04/2012 10:50 AM	M	
	Common aspects of at school athletes to parents	3/01/2012 9:16 PM	м	28/02/2012 11:42 PM	М	
	Common aspects of individual plans for significant others	26/01/2012 1:01 PM	м	14/02/2012 2:16 PM	м	
	Common athlete and significant others issues	6/01/2012 1:46 PM	м	9/04/2012 2:22 PM	М	
	Common athlete social issues	6/01/2012 2:08 PM	M	19/02/2012 11:08 PM	M	
	Common mental issues of significant others	7/02/2012 12:30 PM	М	7/02/2012 12:38 PM	М	
Sources	Common personalised strategies of athletes	5/01/2012 3:42 PM	м	28/04/2012 1:32 PM	M	
	Common personlaised strategies of significant others	1/02/2012 9:49 AM	м	23/03/2012 1:20 PM	М	
Nodes	Common physical issues for significant others	7/02/2012 1:21 PM	M	7/02/2012 1:24 PM	M	
	Common school support issues for significant others	7/02/2012 10:36 AM	M	29/04/2012 11:56 AM	М	
Classifications	Common social issues for significant others	7/02/2012 11:39 AM	M	15/04/2012 10:20 PM	M	
Collections	Dispute aspects of at to lefts school athletes	3/01/2012 1:31 PM	M	25/02/2012 11:12 PM	M	
Collections	Emergent issues that athletes reference and significant others omit Female athletes social issues	5/01/2012 10:44 PM 3/01/2012 10:09 AM	M	26/03/2012 12:14 PM 21/09/2012 5:19 PM	M	
Queries	Gender		M		M	
	guit	16/12/2011 10:15 AM 10/02/2013 1:17 PM	M	21/09/2012 9:38 AM 10/02/2013 1:19 PM	M	
Reports	juit impact data set	16/12/2013 1:17 PM	M	16/12/2012 2:33 PM	M	
0	Impact data set Impact data set Impact data set Impact data set	4/01/2012 12:40 PM	M	25/02/2012 9:17 PM	M	
P Models	Parents unique aspects of individual plans	14/02/2012 12:40 PM	M	15/02/2012 1:27 PM	M	
7 Folders	pastoral care	11/02/2013 3:22 PM	M	11/02/2013 3:23 PM	M	
rolders	School officials unique aspects	2/02/2012 1:29 PM	M	9/02/2012 11:03 AM	M	
	School support network for significant others	23/01/2012 7:48 PM	M	23/01/2012 7:53 PM	M	

Queries, as suggested by Edhlund (2011), recognise the parts of the sources in a project that contain specific and desired information. A simple query is generated by clicking on the node. An example of a simple word frequency query that O'Neill (2013) used in her study to delineate the main terms in the data set themes is seen in the following 'Word Frequency Query' image.

Some of the major clusters observed in the image clustered around the terms of 'training', 'school', 'balance', 'sport'.

Furthermore, in the O'Neill (2013) study, when the node of 'support network' was opened, a summary of all sources referenced in this node was produced, as shown in Table 1.4 (page 23).

Table 1.4 illustrates the query of 'support network' that was run on the athlete group. This discerned that 16 athletes spoke of the importance of their support network. This allowed the opportunity of reflection on all 16 original interviews to elicit the issues mostly referred to by these athletes.



Annette	Externals	13	12.02%
Bob	Externals	6	4.01%
Cameron	Externals	5	3.88%
Celia	Externals	3	1.80%
Destiny	Externals	2	1.04%
Jodie	Externals	10	7.96%
Kylie	Externals	10	5.81%
Lee	Externals	1	1.71%
Ned	Externals	11	18.98%
Pete	Externals	5	4.13%
Phil	Externals	2	3.72%
Sue	Externals	4	4.34%
Sun	Externals	6	5.51%
Tiana	Externals	18	15.43%
Will	Externals	3	3.59%
Zac	Externals	7	4.34%

Table 1.4: **Query** of support network node.

1.2.3.5 Running queries

Queries	Look for: • Search In • Resu	Its Find Now	Clear A	dvanced Find				x
Queries Results	Results							
	🔨 Name	Sources	References	Created On	Created By	Modified On	Modified By	
	3 main athllete concepts	17	503	6/01/2012 1:49 PM	M	6/01/2012 1:51 PM	M	
	3 main athllete concepts (2)	17	941	2/02/2012 1:21 PM	М	2/02/2012 1:21 PM	M	
	7 ahlete nodes	17	2285	5/01/2012 10:55 PM	M	5/01/2012 10:55 PM	M	_
	7 ahlete nodes (2)	17	1187	5/01/2012 11:02 PM	м	2/02/2012 11:14 AM	М	-
	Age group plus all nodes	6	1745	16/12/2011 11:25 AM	M	16/12/2011 11:25 AM	M	
	Age group plus all nodes (10)	16	108	9/01/2012 8:28 PM	M	9/01/2012 8:28 PM	M	_
	Age group plus all nodes (11)	16	232	9/01/2012 8:42 PM	M	9/01/2012 8:43 PM	M	_
	Age group plus all nodes (12)	16	255	9/01/2012 8:48 PM	M	9/01/2012 8:48 PM	М	
	Age group plus all nodes (13)	16	186	9/01/2012 8:53 PM	м	9/01/2012 8:54 PM	М	-
	Age group plus all nodes (12)							
4	A : Flexibility ▼ B : coach su	V C : emotional V D : parent	sup ∀ E∶sch	ool sup 🗸 F : specialists	. V			z
Sources	1 : Case:school status = at school V 45 5	2 16	5	46 7				Node
Nodes	2 : Case:school status = left school V 20 6	4 35)	61 4				

Running queries is simply a process of exploring more complex aspects of nodes (Bryman, 2008). The researcher gave each **query** a given name and then applied an attribute, processing and saving all of them. As illustrated in the image above, the tool of 'cell shading' can be turned on and it allows easy detection of the more densely data concentrated nodes.

To **run queries**, choose the **queries** tab and then commence making new queries to explore your hunches about the relationships of your themes. A sample of the **matrix coding queries** that were run in this project is seen in Figure 1.14 (page 24).

Qu	ieries
*	Name A
Ø	Age group plus all nodes
Ø	Age plus all nodes
ø	Assessment type of significant others
ø	Athlete physical issues
ø	Athlete schooling models
Ø	Common ahtlete issues of support networks
ø	Common aspects of at school athletes to parents
ø	Common aspects of individual plans for significant others
ø	Common athlete and significant others issues
ø	Common athlete social issues
ø	Common mental issues of significant others
ø	Common personalised strategies of athletes
ø	Common personlaised strategies of significant others
ø	Common physical issues for significant others
Ø	Common school support issues for significant others
ø	Common social issues for significant others
ø	Dispute aspects of at to lefts school athletes
ø	Emergent issues that athletes reference and significant others omit
ø	Female athletes social issues
Ø	Gender

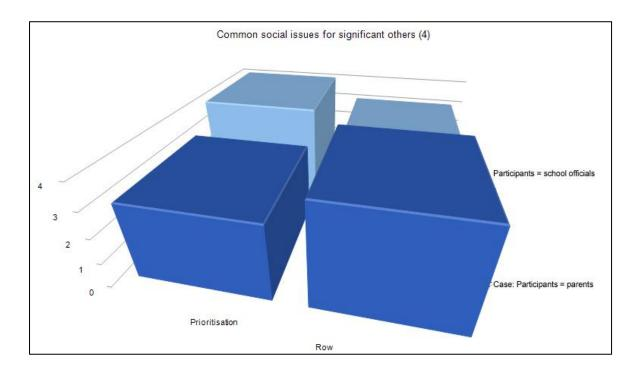
Figure 1.14 Sample of **matrix coded queries** run in this project.

The **queries** in Figure 1.14 could be considered as the initial hunches that were beginning to appear from the data. For example, the first query was the characteristic of 'age' against all nodes in the project, as a means to begin teasing out associated themes. This was particularly useful for the athlete group, where there were two distinct sub-groups, comprising still 'at school' and 'left school' athletes. By selecting the attributes associated to age of '15 years', '16 -17 years' and '18+ years', the queries that were generated prompted the researcher to consider themes which could be extrapolated about the differences and similarities of perspectives of the athlete group according to their ages.

1.2.3.6 Matrix coding queries

Add to projec	t
Matri <u>x</u> Coding (Criteria Query Options
	umns Node Matrix
Name	
- Define Mor	Remove Clear
Selected I	
By Any Us	er Select Add to List
In	All Sources
Where	Created or Modified by Any User
Run	ОК СІозе

Matrix coding queries can produce results in chart or tabular form, represented as coded references, sources and/or the percentage data in each node cell.



For example, the **matrix coded references query** of 'athlete' run against the node 'school support network' produced the chart in Figure 1.15 (page 26).

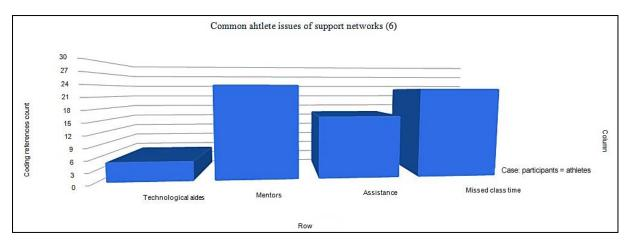


Figure 1.15 Matrix coding query athletes against school support network in chart format.

For presentation and interpretation, the researcher exported all three-dimensional charts out of NVivo and converted them into two-dimensional Excel charts. For example, the three-dimensional chart in Figure 1.15 of athlete issues of 'support network' was exported out of NVivo into Excel and presented for thesis presentation in Figure 1.16.

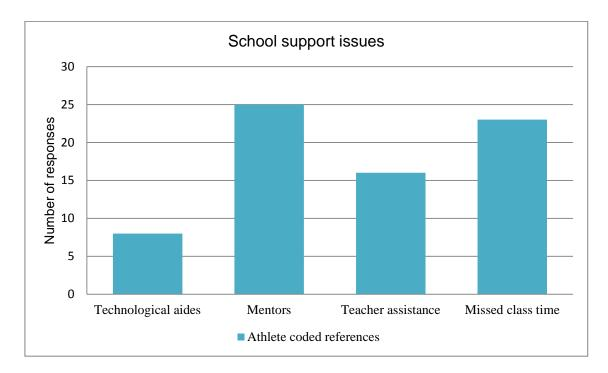


Figure 1.16 Export of the three-dimensional NVivo chart to two-dimensional Excel chart showing athlete school support issues.

Queries to determine differences in perspectives for athletes were run on 'gender', 'school type' and 'sport type' (individual and team). In relation to the parents' and teachers' groups, only 'school type' was used.

Queries were then produced as a **matrix** in chart or table form, represented as coded references, sources and/or the percentage data in each node cell (Edhlund, 2011). All queries could be numerically examined by coded references and sources by the use of **density matrix** tables as seen in the following image.

9 🗄 🥖	n - =					- 1	school-age athlete	es.nvp - NVivo	1	-				×
File	Home	Create	External Data	Analyze Query	Explore	Layout View								۵ 🕐
Advanced Find Find	Text Search	Word Frequency	Coding Matrix	 Coding Comparis Compound Group 	on Last Run Query	Add to Stop	tun Query Store Query Result: Other Actions 👻	5 ×						
Queries			Look for:		 Search 	In • Queries	Fir	nd Now Cle	ar Advanced F	ind				x
🔂 Queri			Queries											
📁 Resul	ts		🔨 Name					Creat	ed On	Created By	y Modified	On	Modified By	
			😭 pastoral care						2/2013 3:22 PM	M)13 3:23 PM	M	
			School official						2012 1:29 PM	M		2 11:03 AM	M	
				rt network for significar	t others				I/2012 7:48 PM	M)12 7:53 PM	M	
			💋 significant oth	ners mental issues ners conflict issues of s					1/2012 12:39 PM 1/2012 7:28 PM	M		12 12:41 PM	M	
				hers conflict issues of a hers gender and three n					2/2012 7:28 PM	M		12 6:38 PM	M	
			Significant of	iers gender and three h	ajor concepts			10/12	2011 10.13 AM		23/04/20	712 7.12 1 14		-
			significant oth	ers social issues 🔀										
				A : Adult squa 🗸	B : Bullying	▼ C : Compromise ▼	D:Decisions 7	E : Disruption 1	F:Drugs and V	G:Finances V	H : Fun 5	7 I:Life balance ∖⊽	7 J : Limit friend 🏹	KZ
			1 : Case:partic 1		0	0	1	7	0	4	2	4	1	de
			2 : Case:partic S	▼ 0	0	0	2	0	0	3	3	9	3	late
Source	25													Node Matrix Chart
O Nodes														aft
🙆 Classif	ications													
Collect	tions													
🔊 Querie	25													
🔋 Report	ts													
S Model	s													
岁 Folder	s													
		3				III								•

For example, an initial run of athlete 'school support' issues produced the number of coded references to issues, as seen in Table 1.5.

Table 1.5

Matrix density table initial run of athlete school support issues.

Nodes	A : Case: participants = athletes coded references
1 : Technological aides	5
2 : Mentors	24
3 : Assistance	14
4. Missed class time	23

By changing the cell content, it allowed the content to be viewed by coded references, coded sources or percentage coded data in each row or column. The researcher turned on 'cell shading' to 'blue/white' which revealed in colour shades the concentration of data in each node.

1.2.3.7 Cross case queries analysis

A more complex query known as a **cross case query**, distinguishes and compares characteristics both within and between groups of participants in the project. For example, cross case queries could be established and findings extrapolated on the athlete group attribute of 'school status' and the node of 'support network', exemplified in Figure 1.17 (page 28).

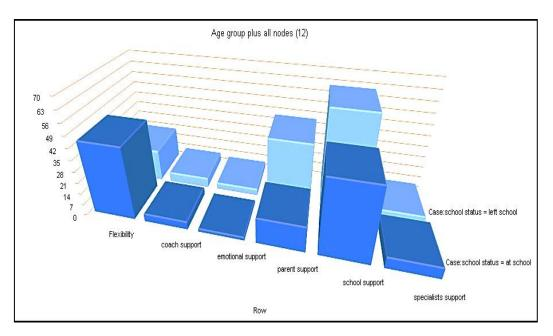


Figure 1.17 Cross case query of the athlete group school status run against support network.

As previously mentioned, the 'at school' athlete coded references are delineated from the 'left school' athletes by designated colour codes in the project. The sources coloured green (representing 'athlete') were selected and then run against the school 'support network' of 'flexibility', 'coach', 'emotional', 'parent', 'school' and 'specialist' support nodes to generate a **cross case query**.

Additionally, the resulting visual from this **cross case query** in Figure 1.17 highlighted that no coded references were made by the athletes in relation to nodes of 'coach' and 'emotional'. This finding prompted the researcher to review all athletes' audio tapes and discern that negligible responses were made by athletes about their coach.

All charts in the high performance school-age athletes project were exported in threedimensional chart form out of NVivo and converted into two-dimensional presentations in Excel, as seen in Figure 1.18.

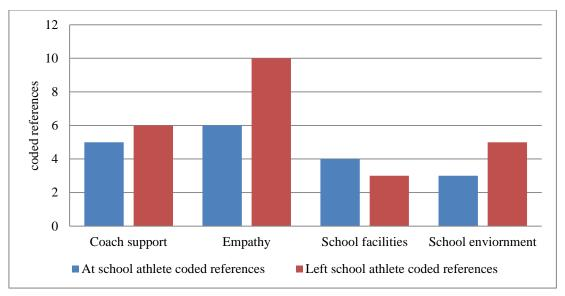


Figure 1.18 Cross case query on athlete school issues.

A **cross case query** was also used to discern group commonalities of nodes. This allowed the teasing-out of the common concerns referred to all three groups. For example, a **cross case query** was run on the three groups of parents, teachers and athletes by selecting the colour codes of teacher(pink), athlete(green) and parent(red), and then selecting the node of 'technological aides', which resulted in Figure 1.19.

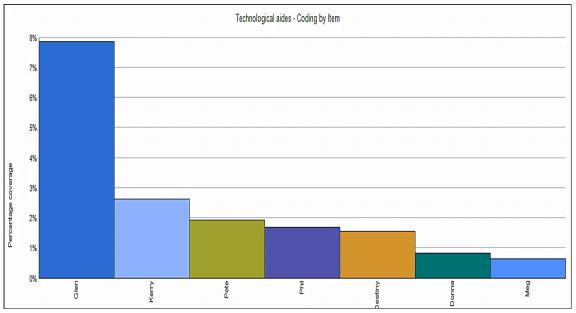


Figure 1.19 Node of technological aides.

Referring to Figure 1.19, teacher (Glen), parents (Kerry and Donna) and athletes (Pete, Phil, Destiny and Meg) all collectively made comments about technological aides.

The researcher also used this technique to discern issues that were collectively referred to by all participants.

One of the major discussion points on common concerns for all three groups was that of 'resilience'. This finding was reached by running a query on the node 'resilience' with each group of participants. For example, the athlete group was selected by first choosing the colour green in the project and then selecting the node 'resilience' (Figure 1.20).

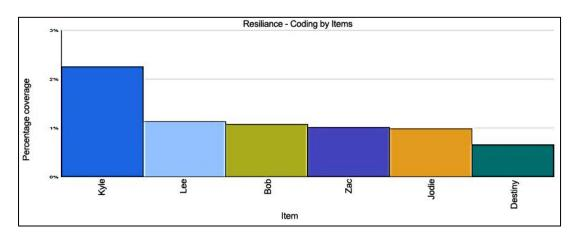


Figure 1.20 Athlete **node** of resilience.

This process was repeated for the parent (red) and teacher (pink) groups and it delineated that all three groups collectively spoke of the term 'resilience' (Figure 1.20).

The initial triangulation of the data between athletes, parents and teachers was commenced in conjunction with the manual concept maps (in Figure 1. 7 page 15) to tease out the common theme of 'resilience'. Additionally, the nodes of 'mentors', 'scheduling', 'missed class time' and 'technological aides' formed the higher order common theme of 'connectedness to school' (Figure 1.21).

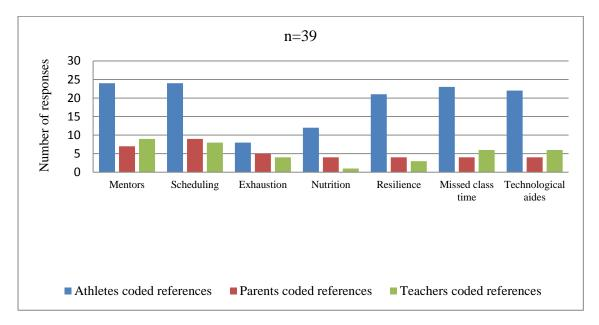


Figure 1.21 Excel representation: Identified issues for high performance school-age athletes as shared by athletes, parents and teachers.

The chart in Figure 1.21 highlighted a finding concerning the negligible number of teacher responses in relation to nutrition.

1.2.4 Stage 4: Conclusions

Conclusions are more readily verified as the analysis continues, but certainly do not completely appear until the data collection is finalised (Miles & Huberman, 2002). For this study, as recommended by Edhlund (2011), NVivo assisted in organising the data so the analysis could draw conclusions that were reliable and unproblematic.

1.2.4.1 Verification

Verifying higher order themes can be aided by visualising each participant's percentage of coverage in each node. For example, one significant finding of the high performance schoolage athlete study was the higher order theme of 'female athlete bullying'. This finding was verified by extrapolating and initially examining each athlete's visual of percentage coverage of data in each node. For example, the visual of 'Sun's' percentage coverage of data in all nodes is shown in Figure 1.22 (page 31).

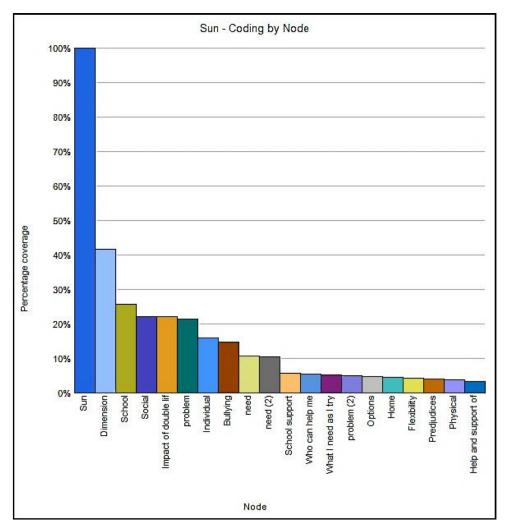


Figure 1.22 A summary of the percentage data in each node of the external 'Sun'.

Referring to Figure 1.22, it was possible to investigate more thoroughly the issue of bullying as mentioned by 'Sun'. Sun's chart of bullying led to the realisation that bullying of female athletes was a significant finding in this study and needed further interrogation of the original 12 female athlete transcripts.

One of the initial visuals used to determine this significant finding concerning bullying, mentioned by all 12 female athletes, is shown in Figure 1.23.

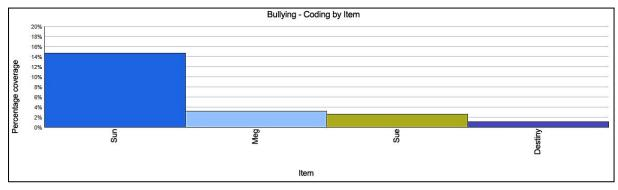


Figure 1.23 Visual of female athlete bullying issue.

The visual in Figure 1.23 initially identified four female athletes. However, after re-examining the original 12 female athletes' transcripts it was established that all female athletes spoke of bullying. This meant that the original transcripts were reviewed and recoded accordingly, thus producing a summary of all text references.

It also indicated the need to run another query, where the colour code of orange (female athletes) was selected and run against the node of 'social issues'. To further highlight that all 12 female athletes spoke of bullying, the following image of a 'tag cloud' was run on all the 12 female participants through selecting the main word of 'bullying'.

12 3 about abuse achievements ahead all almost also always an answer around asked associate assume athlete athletics attend attitude avoided away b back bad basically because being bitch
blew book both bring brother bullied bullying call came can can't care categorically
certainly chaplain checking classes comments compete couldn't councillors definitely detected did
didn't doing don't down endured English entire escape everyone from get going got
had have he high jealous jealousy just level life like lot me
my other people poppy really saved School she so some students suffered syndrome tall teacher well were win Would year
VOU

Further, <u>NCapture</u> was used by O'Neill (2013) to collate and code information from online newspaper articles about a high performance athlete who spoke of being bullied in the media. The image below illustrates how captured web content appears in NVivo.

A.	Vame		V R	Nodes	References	Created On	Created By	Modified On	Modified B	3y
0	Swim coach Leigh Nugent bans social m	edia after poor showing at London Olympics ~ Herald Sun	~	1	4	8/02/2013 10:25 PM	M	8/02/2013 10:24 PM	M	
9	Seebohm curses social media fixation afi	ter falling for own hype		1	11	8/02/2013 10:25 PM	M	8/02/2013 10:24 PM	м	
ł	high performance rugby union			0	0	22/11/2011 11:48 AM	М	22/11/2011 11:48 AM	М	
10										
9	Seebohm curses social media f 👿									
9	Seebohm curses social media f 💌	NEW Personalise your news, save articles to read later and	d custo	míse setti	ings View De	mo Hither	el		Sign-	up
) 5	Seebohm curses social media f 💌	NEW Personalise your news, save articles to read later and 10:20PM Friday Feb 08, 2013 2,895 online now See today's p			ings View De			Cars Jobs Dating New		
) 5	Seebohm curses social media f 💌				ngs View De			Cars Jobs Dating Ne		
S	Seebohm curses social media f 💌	10:20PM Friday Feb 08, 2013 2,895 online now See today's p Smh.com.au The Sydney Morning Secald	aper S	ubscribe		SM		Cars Jobs Dating Ne		

Another example using the initial visualisation of a node to delineate a significant finding was that of the athletes' own words of 'tired' and 'sore' as shown in Figure 1.24.

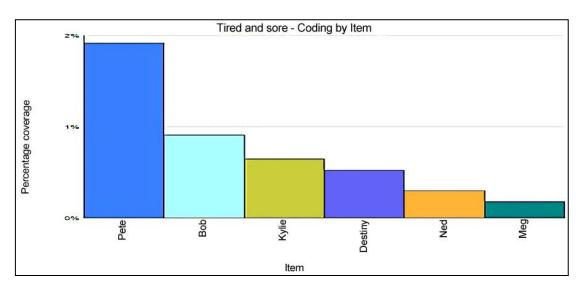


Figure 1.24 Athletes node of 'tired' and 'sore'.

Referring to Figure 1.24, this initial visualisation indicated six athletes spoke the words 'tired' and 'sore'. This prompted the re-examination of all the athletes' original transcripts and the audio recordings. By listening to the audio again, it highlighted the point that no one seemed to be listening to the athletes about their physical symptoms of being tried and sore.

The analysis of sub-group data was also made possible by visualising nodes. For example, to determine the difference in the node of 'procrastination' between the athletes 'at school' to 'left school' athletes, a visual of the node of 'procrastination' was produced (Figure 1.25).

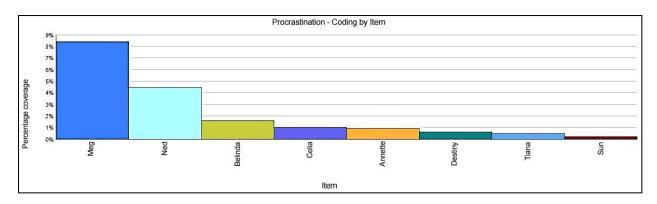
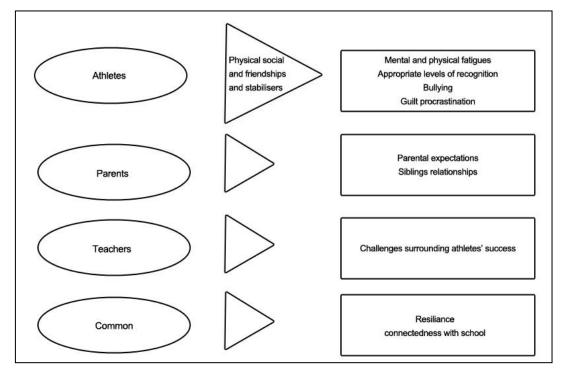


Figure 1.25 Athletes node of 'procrastination'.

Referring to Figure 1.25, data concerning time-wasting emerged for the two sub-groups of athletes 'at school' (Meg, Ned, Belinda, Celia, Annette and Destiny) to 'left school' athletes (Tiana and Sun). With this knowledge, the original audio transcripts from Livescribe were reexamined to determine the differences in comments between the athlete sub-groups concerning the theme of 'procrastination'. This re-examination of the athletes' transcripts established that both sub-groups of athletes spoke of time-wasting; and, in particular the 15 year old athlete, Ned, described the wasting of time in his own words as 'procrastination'.



A model was developed in NVivo and then exported to Excel (Figure 1.26).

Figure 1.26 Model of higher order themes of the athletes, parents and teachers.

As shown in Figure 1.26, this visual model allowed the development of discussion around the main issues spoken about by the athletes, parents and teachers.

The **key word advanced finds** in NVivo permitted further extrapolation of aspects contained in the data sets. For example, the **advanced find** conducted on the keyword 'guilt' through the **sources** and **nodes** resulted in 390 results of similar content items. These were collated in **collections**. A sample of this result that the researcher viewed is available in Figure 1.27.

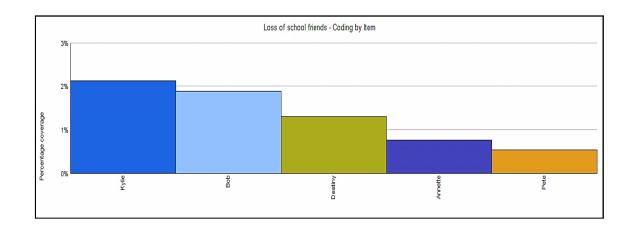
Name	In Folder	Created On	Created By	Modified On	Modified By
Who can help me	Nodes	10/10/2011 4:04 PM	М	26/08/2012 2:04 PM	М
Who can help me\Coach support	Nodes	26/11/2011 3:33 PM	М	13/02/2012 8:46 PM	М
Who can help me\ Emotional support	Nodes	4/12/2011 7:24 PM	М	13/02/2012 8:47 PM	М
Who can help me\Parent support	Nodes	10/10/2011 4:05 PM	М	13/02/2012 8:47 PM	М
Who can help me\ Parent support\ Cultural identity	Nodes	4/12/2011 4:53 PM	М	13/02/2012 9:45 PM	М
Who can help me\Parent support\Friendship	Nodes	4/12/2011 4:50 PM	М	13/02/2012 9:45 PM	М
Who can help me\Parent support\Help and support of parents	Nodes	10/10/2011 4:17 PM	М	13/02/2012 9:45 PM	М
Who can help me\ Parent support\ Pressure to achieve	Nodes	24/11/2011 9:21 AM	М	14/02/2012 1:01 PM	М
Who can help me\Parent support\Reassurance	Nodes	3/12/2011 7:32 PM	М	13/02/2012 9:46 PM	М
Who can help me\Parent support\Time poor	Nodes	14/11/2011 2:27 PM	М	13/02/2012 9:46 PM	М
Who can help me\School support	Nodes	10/10/2011 4:04 PM	М	25/02/2012 7:31 PM	М
Who can help me\School support\Accreditation of teachers	Nodes	11/10/2011 11:00 AM	М	15/02/2012 1:44 PM	М
Who can help me\School support\Assistance	Nodes	10/10/2011 4:15 PM	М	25/02/2012 7:25 PM	М

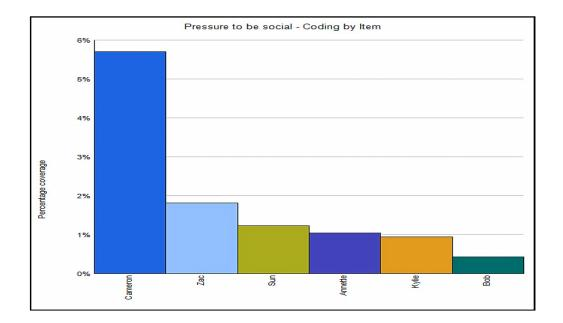
Figure 1.27 Advanced find on higher order theme of 'guilt'.

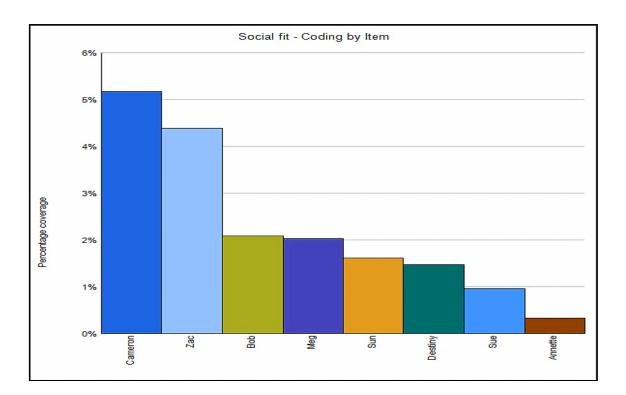
To tease out further aspects that related to this **higher order theme** of 'self-imposed guilt' as listed in Figure 1.27, a list was produced from the **sets** of the theme 'who can help me'. Figure 1.27 is only a snapshot of the list produced of the similar content in nodes concerning 'guilt'. **Tag clouds** were also used to illustrate the important terms or words used in relation to guilt found in the interview data and online newspaper articles, as shown in the **tag cloud** below.

1 100m 12 2 2012 3 31 5 advertisement also articles au Australian away back backstroke best bolt buy cards com come comments compare coverage crying D'Arcy day deals disappointment Emily enough even face book Fairfax final freestyle friends games get guilt go going **gold** good got hard heat home James jones juggle July just know last emotions like IVe London lot Magnusson medal media morning nervous never next nick night now obviously Olympic Olympics people photo place poll pool race rate really relay right savings school Seebohm semi sign Silver smh social Sydney take team tears time top twitter

Furthermore, using grouped visuals of **nodes** provided some clarification of the **higher order theme** and the issues it may incorporate. For example, the following visuals of the nodes - 'loss of school friends', 'pressure to be social', 'social fit', 'compromise' - were all charted to commence extrapolation of the higher order theme of 'self-imposed guilt' and its relation to time and family (Figure 1.28).







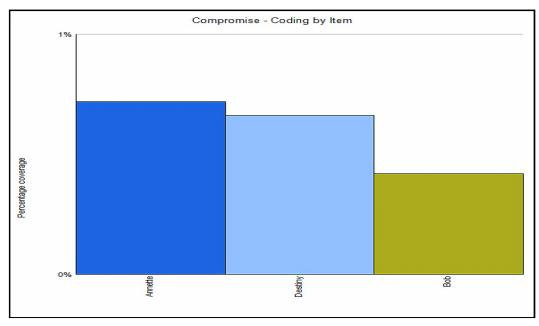


Figure 1.28 Charts of four nodes that merged into the higher order theme of 'guilt'.

Collectively, these four visual charts (Figure 1.28) assisted in extrapolating the highest order theme of 'self-imposed guilt' which was only spoken of by athletes. Again, the participant transcripts stored in the 'external' section of the project were re-examined to confirm this significant finding.

Another example of teasing out the significance of a higher order theme from interviewing the ten teachers was the delineation of the positive higher order teacher theme of 'empathy'. This commenced a comprehensive search of the school nodes incorporated in the node of 'school support' (Figure 1.29 on page 38).

School support	
0	Accreditation of teachers
Ŏ	Assistance
	Availability of help
	Convenience of help
	Culture of school
<u> </u>	Emailing teachers
<u> </u>	Empathetic teacher
<u> </u>	Empathy
<u> </u>	Enrolment
<u> </u>	Exemption of certain school activities
<u> </u>	Facilities
<u> </u>	Increse range of sports offered
<u> </u>	Learning difficulties
<u> </u>	Missed class time
<u> </u>	One on one tutoring
<u> </u>	Preferential treatment
<u> </u>	School being helpful
O	School environment
<u> </u>	School policiies
<u> </u>	Speiclaised trainers at school
<u> </u>	Teacher's awareness
<u> </u>	Willingness

Figure 1.29 School **nodes** as listed in the project.

Referring to Figure 1.29, opening each of the nodes of 'empathy', 'assistance', 'teacher's awareness', 'emailing teachers' and 'willingness', it appeared that common responses were made about aspects of teacher 'empathy'. After **merging** and exporting the data from each of the previously mentioned five nodes, the higher order node 'empathetic teacher' was created. Once this node was formed, it allowed the visualisation, as presented in Figure 1.30.

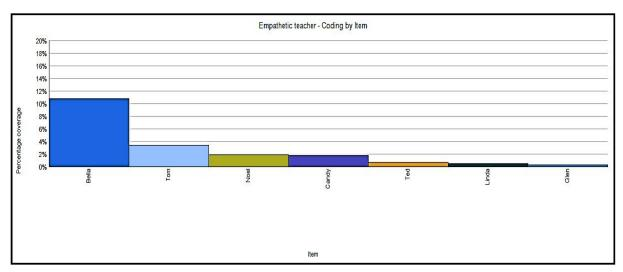
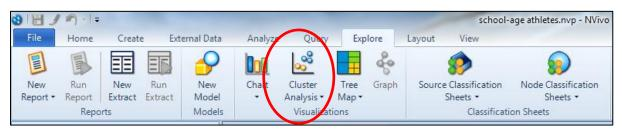


Figure 1.30 Teacher higher order theme of empathy.

Referring to Figure 1.30, seven teachers interviewed felt they were empathetic toward their student-athlete(s).

Greater clarity and commencement of the discussion of the higher order themes were made possible by using **cluster analysis** tools in NVivo with various **coefficients of correlation**.



In this case, the researcher chose Jaccard's coefficient as shown in Table 1.6.

Table 1.6

Cluster analysis using Jaccard's coefficient of two nodes in the theme of bullying.

Node A	Node B	Jaccard's coefficient
Nodes\\Impact of double life\Social\No social life	Nodes\\Impact of double life\Social\Bullying	0.1

Referring to Table 1.6, the resulting numeric coefficient provided a helpful guide concerning the similarity in content of coded references in both nodes. For example, in Table 1.6, the **Jaccard's coefficient** when run on the nodes of 'no social life' and 'bullying' identified a coefficient of 0.1, suggesting that both nodes contained coded references that closely related to the higher order theme of 'bullying'.

At this point, it was possible to return to the original transcripts and reflect on the significant findings and the meaning of each to the high performance school-age athletes. This allowed the extrapolation of an overall summary of the findings, presented in Table 1.7.

Table 1.7

The findings of	f the Higher orde	r themes			
		Perspe	ectives		
	Athletes'		Parents'	Teachers'	Common
Physical	Social and friendships	Stabiliser	Siblings' relationships	Empathy	Resilience
Physical and psychological fatigue	Bullying	Procrastination	Parental expectations	Short term goal setting	Connectedness to school: missed class time and technological teaching aides
	Guilt		Misconstrued notions of fun and winning		
	Appropriate levels of recognition				

Higher order findings of the discussion chapter in the thesis.

The formation of Table 1.7 allowed the researcher to reflect on the **meaning of the higher order themes**, thus facilitating further reflection and elaboration in the discussion chapter of the higher degree thesis, where the major emphasis was to extrapolate on the meaning of the findings that came from the above detailed data analysis.

1.2.4.2 Developing theories

To finalise and postulate a theoretical model, Bloomberg and Volpe (2008) suggest that the researcher had to be constantly "evaluating, analysing and synthesizing information" (p.156), and as Sinkovics & Alfoldi (2012) contend:

During this step, having a well-documented, searchable record of each step of the research process can be a vital tool for insightful discussion and thoughtful evaluation of the research findings (p.15).

The conclusions made from completing the procedures in each of the above four stages, as outlined in Table 1.1 (page 3), permitted the development of the 'athlete friendly school' model. It contains features around education, as well as, social, psychological, physical and economic areas that can, at any one time, assist the young athlete(s) in any given school type, to cope better with high level sport and school commitments, through using a developmental pastoral care approach with an element of personalised learning. This allows schools to cater for the needs of each athlete. Suggestions and practical applications, as discussed in the discussion chapter of O'Neill's (2013) study, entitled the 'athlete friendly school' can be viewed in Appendix A – Athlete Friendly School.

1.3 Summary

By using NVivo, the analysis of the data from lower order to higher order themes emerged through each of the four stages. After completing the procedures in the four stages, as listed in Table 1.1, a researcher is able to move from the NVivo project to consider the meaning of higher order themes for the discussion chapter. In particular, using NVivo in the procedures as outlined commenced the conceptualisation of the five features of a schooling model that Australian schools could implement to better help the school-age athlete cope with dual endeavours of high level sport and schooling.

Miles and Huberman (1994) suggested that the qualitative researcher has very few guidelines for reliable and thorough findings. However, the choice of tools available to the researcher within NVivo provided the researcher with techniques to ensure the thoroughness and reliability of a higher degree study. Furthermore, it will enhance your publishing opportunities as highlighted by the recent publication of the author.

Glossary

Attribute	Attributes are used to describe a classified source or node. For example, a node may be classified as 'person' with attributes for 'age' and 'gender'.
Classifications	Classifications provide a way to record descriptive information about your sources, nodes and relationships in your project. Source classifications allow you to record information about your sources, for example, bibliographical data. Node classifications allow you to record information about people, places or other entities, for example, demographic data about people.
Dataset	A type of source that contains structured data arranged in rows and columns. You can create a dataset by importing data from a spread sheet, a tab or comma-separated text file or a database table. You can also create a dataset by importing NCapture files that contain data from Facebook, LinkedIn or Twitter.
External	A type of source used to represent source material that cannot be imported into NVivo. This might include items such as physical books, or 8mm film. You can use the external to represent the item and summarize or describe the source material. You can code your summary or description, in the same way that you code text in a document source.
Memo	A type of source that you might use to record thoughts and observations. If a memo is related to a particular source or node you can create a 'memo link' and link the two together.
Model	A model can be a visual representation of your project. The shapes on the model are linked to the items in your project. You can also create models that are not linked to project items. For example, you could create a model to visually explore your initial ideas.
Node	A container that lets you gather source content relating to themes, people, places, organizations or other areas of interest. For example, you can create a node called 'pollution' and code all pollution-related data at it. When you open the node you can see all the pollution- related data gathered in one place. You can organize nodes into hierarchies, moving from general topics at the top (the parent node) to more specific topics (child nodes). Relationships and Matrices are special types of nodes. Relationships are nodes that show a relationship, for example, a relationship between two people. A matrix is a collection of nodes created by running a matrix coding query.
Query	A way of asking questions about your data. You can save a query and run it at regular intervals as your project progresses.
Source	In NVivo, 'sources' is the collective term for your research materials anything from hand-written diaries, video interviews, to survey

responses. You store sources in the Internals, Externals or Memos folders.

Glossary extracts courtesy The NVivo Workbook, QSR International, 2012.

References

Bryman, A. (2008). *Social research methods*. New York: Oxford University Press Incorporation.

Bryman, A., & Burgess, R. G. (1994). *The Mead/Freeman controversy: Some implications for Qualitative researchers.* Greenwich Conn: JAI Press.

Coffey, A., Holbrook, B., & Atkinson, P. (1994). Qualitative data analysis: Technologies and representatives. *Sociological Research Online*, Retrieved April 4, 2012 from <u>http://www.socresonline.org.uk/socresonline/1/1/4.html/.</u>

Edhlund, B. (2011). NVivo essentials. Sweden: Form & Kunskap AB.

Managabeira, W. (1995). Qualitative analysis and microcomputer software: Some reflections in a new trend in sociological research. *Studies in Qualitative Methodology* 5(1), 43-61.

Miles, M., & Huberman, A. (1994).Qualitative data analysis: An expanded sourcebook. Thousand Oaks: Sage Publications

O'Neill, M. (2013). High performance school-age athletes at Australian schools: A study of conflicting demands. PhD dissertation 9649: University of the Sunshine coast <u>http://research.usc.edu.au/vital/access/manager/Repository/usc:9649</u>

O'Neill,M., Calder. A., & Allen,W.(2013). Pressures to perform: An Interview study of Australian high performance school-age athletes' perceptions of balancing their school and sporting lives. *Performance Enhancement and Health, available online in June 2013.*

Sinkovics, R. & Alfoldi, E. (2012). Facilitating the interaction between theory and data in Qualitative research using CAQDAS, In G. Symon and C. Cassel (eds.) *Qualitative organizational research: Core methods and current challenges*, London: Sage Publications, 109-131. Retrieved, March, 20, 2012 from <u>http://www.manchester.ac.uk/escholar/uk-ac-man-scw:159596/</u>

Veal, A. J. (2005). *Business research methods: A managerial approach*. Frenchs Forest: Pearson Education Australia. *Images:*

Photos: Photos from the O'Neill (2012) NVivo project

NVivo screenshots retrieved from the high performance school-age athletes project.

Appendices

Appendix A: Athlete friendly school

'Athlete friendly Sch	nool' template	
Characteristics	Suggestions	Practical application examples
Educational	 A tutor/mentor is responsible for academic progress, discipline and personal development of the student-athlete. For example, a pastoral care program similar to Lines and Gallasch (2009) 'Rite of passage' Resources that provide practical knowledge and advice on specific issues of sport that can be easily downloaded and made available to athletes, their parents, teachers, sporting associations and coaches. For example, Calder (2010) Applied Sport knowledge Pty. Ltd website Tutor/mentor(pastoral care) could be appointed to coordinate student-athletes in the school One-on-one tutoring The athletes, their parents, teachers and schools are educated about the available flexible schooling options for student-athletes Constant contact from the school with parents and the recognition of compulsory meetings and continual communication. For example provide information and tips for athletes, their parents, teachers and schoels similar to those used by "Canadian Sport for life" as a tool for the long development of high performance athletes Use of technological aides such as Skype, Live Scribe™ pens and student intranet for the recording of missed class time 	Image: http://www.ask.net.au/resources.html Image: http://wwwwwwwwwwwwwwwwwwwwwwwwwwwwwwwwww

 Communicate with athletes in empathetic language athlete(s) understand Encourage athletes in association with their school mentor to complete personal awareness Logs outlining the time spent on social media sites Positive parenting skills to encourage constructive support from parents to the achievements of athletes Encourage school and sporting associations to develop and promote a sport parents education program Family relationship programs to encourage and support siblings of high performance athletes 	How ma hours / were lie onto Fa / Twitten Day Monday Tuesday Wednesday Thursday Friday Saturday Saturday Sunday	hours / minutes gged iebook ? e fun doing so'.	Was all my schoolw completed?	ork
	The sport friendly	vov" noronting odvo		
	Stan			Dedlight
	Step E (Encourage)	Question Have you encouracy your child to play b the rules?	Green light	Red light Cescription:
		Question Have you encouragy your child to play by the rules?	Green light	Description:
	E (Encourage)	Question Have you encourage your child to play be the rules? Have you settled a being hostile? Have you avoided	Green light ged y Description:	Description:

Physical and psychological	 An 'athlete friendly' weekly monitoring tool is implemented by schools so the athlete, their 		How tired are you?		How sore are you?	Have you had enough to drink?	2
fatigue issues	parents, teachers and coaches could use to detect	I was up and ready before my alarm		C	I work up with no pain	I had lots to drink today	<u> </u>
	physical and mental fatigues		I work up with my alarm and felt good		My muscles hurt a little	Only had a little	•
	 Nap rooms that athletes may use at specific 		I woke with my alarm but I'm tired	:	I have pain all over my body	I didn't drink at all	~
	designated times		I slept through my alarm and didn't train	×			
		Monday					
		Tuesday					
		Wednesday					
		Thursday					
		Friday					
		Saturday					
		Sunday					
cognitive issues	 students provide understanding and education for the parents and coaches concerning the amount of pressure that the young athletes may be under For female athletes: checks and monitors concerning bullying issues. Female athletes' resources. e.g. CD Rom "Growing up with Lycra" www.growingupinlycra.com Engage athletes in emotional intelligence strategies Supply resources to schools, teachers, athletes and their parents to access information on bullying and resilience intervention programs and tools. For example, Fuller (2012) "The Heart Masters" program and Foster (2012), Mytern™ and websites such as www.deewr.gov.au and www.inyahead.com.au 	Emotional Intelligence: (un remer remer remer remer remer	National Devices and remetic con reduces to advice address to advice address to advice address to advice advices to advices to advice advices to advices to advice advices to advice to advice to advice advices to advice to advice to advice to advice to advice advices to advice to advice to advice to advice to advice advices to advice to	<u>vww.</u>	inyahead.com.au		
Economic	Provide guidance on the offer of any available:	FINANCIAL PLANNIN					